



## Cannestra Hip Length Gauge

Helps determine leg length and hip offset in total hip arthroplasty, including minimally invasive techniques Set consists of one Ruler, one Pin Inserter/Extractor Handle,

one 100 mm Pin, one 130 mm Pin, and a case.



PRODUCT NO'S:	
1327-00	[Set]
Set Includes / Replacement Parts:	
1327-01	[Pin – 100mm]
1327-02 Dimensions	[T-Handle] s: 8" x 5" (20,3 cm x 12,7 cm)
1327-03	[Ruler]
1327-04	[Pin – 130mm]
1025 [St	erilizable Case]



- over -

ISO 9001:2008 • ISO 13485:2003

FREE TRIAL ON MOST INSTRUMENTS





103 Estus Drive, Savannah, GA 31404 www.innomed.net info@innomed.net Innomed-Europe Tel. +41 41 740 67 74 Fax +41 41 740 67 71

1.800.548.2362

NOM

## Cannestra Hip Length Gauge

Helps determine leg length and hip offset in total hip arthroplasty, including minimally invasive techniques

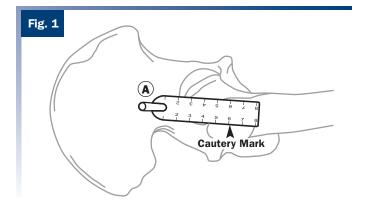


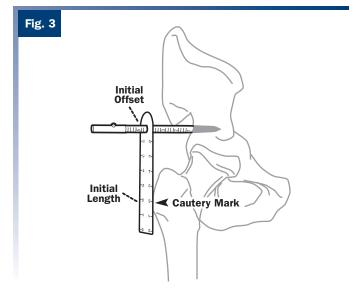
After incising the hip capsule prior to dislocating the hip, the graduated bone pin is inserted just proximal to the acetabular roof from the lateral direction ("A" in Figs. 1 & 2).

The legs are aligned together so that the patellae and heels are collinear and so that the position can be duplicated later in the course of the procedure.

The ruler is inserted over the bone pin until it lays flush on top of or level with the vastus tubercle of the greater trochanter. (Figs. 1 & 2)

The initial hip offset is noted from the markings on the bone pin at the point it intersects with the ruler (Fig. 3). A reference point or mark is made along the ruler as it lays on the greater

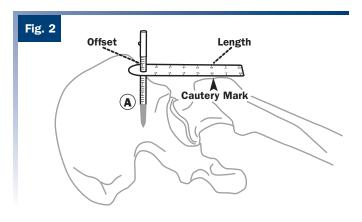


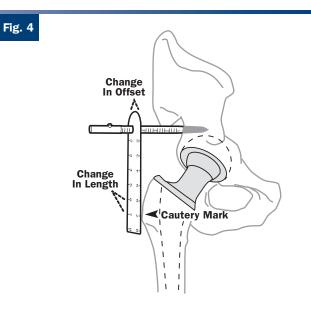


trochanter to indicate initial leg length. A stitch or electrocautery mark may suffice to tag the soft tissue at this reference point, i.e. 5 cm. along the ruler (Fig. 3).

The ruler is removed, the hip dislocated and the total hip arthroplasty performed.

Once the trial components or prosthetic implants have been inserted, the legs are realigned as before and the ruler is again inserted over the bone pin. Any change in the level of the ruler along the bone pin will indicate the amount of change in the hip offset (Fig. 4). The closer the ruler is towards the end of the bone pin, the greater the hip offset. Any change in position of the reference mark from its original location along the ruler will determine the relative lengthening or shortening of the leg (Fig. 4).





Innomed, a manufacturer of surgical instruments, does not practice medicine and does not recommend this or any other surgical technique for use on a specific patient. The surgeon who performs any procedure is responsible for determining and utilizing the appropriate techniques for such procedure for each individual patient. Innomed is not responsible for the selection of the appropriate surgical technique to be used for an individual patient.